

Area Counter detection engine and Interface

Area Counter – Metrici AI based solution to **count and keep track** of any given object in a defined area on a video stream

Choose what type of objects (**people, vehicles. planes, boxes, boats, pieces** etc.) you want detect

Metrici will **count** and **record any event change** in that perimeter for that choice

Use it as a security feature with alarms for when an object appears or disappears in that monitored area

Management tool for parking, traffic, sidewalks, queues management in retail or institutions

metricí accurate recognition	≜ • <mark><</mark>	FILTER	Location ALL	Objects People	• ок					
	۹									
PR	>				C AREA COUNT	ER OVERVIEV	(I GROUPS
R Code	,				Total z	ones			OCCUPANCY GROUPS CAPACITY AVAILABLE COUNTER %	
	,				2					GROUPS CAPACITY AVAILABLE COUNTER &
arking for LPR	· 1									
	>				Capaci	ty				
eighing for LPR	•				20					
arking Place Detec	or >				Counte	er				
	~				0					
									~0% Counter	
					Cameras					
					Cameraa					
	``				CAMERA	TOTAL	AVAILABLE	COUNTER	OCCUPANCY %	
Settings	>				Curte	10	10	0	0 %	
ontainer Codes	>				Poarta	10	10	0	0 %	
	>									
	Ľ.									
	•				AREA COUNT	ER OVERVIEV	(
					Birou					
					Metrici	×				- * X
								2000:00&end_date=2020		nera-Olidirection=Olivehicle_class_id=Olivearch_info=Spage=38id=21443665plate_num 🔅 🙆 0
					metrici	,	FILTER DATE & TIME	100-00-17 20:00 E	COUNTRY LOCATION CAMERA	■ DRECTION GROUP CLASS INFO ■ ALL ■ ALL ■ ALL ■ 7. OK
					Find	٩		A EXPORT A EXCEL B		
					NUPR	*	POP 6 PO	EXCEL 6	CSV M	
					A Vehicles		35-1	Date Time	- Location Camera Direction Clar	
etrici. Version 2.4					Which is the start of the st		10	Unite Time	e Locasse Garriera Direction Clar	B 64 YPF



Where to use


•

٠

•

•

- **PUBLIC TRANSPORT** airports, railway and bus stations, ports, metro stations
- **PUBLIC & OFFICE BUILDINGS**, museums, stadiums, healthcare
- **GOVERNMENT BUILDINGS** public offices, courts, prisons
- **EVENTS,** fairs, concerts, sports events, festivals, demonstrations
- **RETAIL & COMMERCE** shopping mall, supermarkets, gas stations, markets
- **CITY MANAGEMENT-** sidewalk, intersections, crossing walks, streets
- **INDUSTRY** production line, transport, shipping







Area Counter City Surveillance & Smart City Management

Scenarios

•Unauthorized Crossing of Railway/Street Lines

•Surveillance of Critical Infrastructure

•Suspicious Object / Unauthorized Baggage

•Suspicious **Behaviour** Detection in Public Places

•Unauthorized Crowding / Overcrowding

•Crowded place

•Long waiting at the traffic light/ on the sidewalk

Features

- **Trespass** Detection of Person or Vehicle entering a virtual space
- Heat Map & Motion Map areas with the greatest frequency and activity
- **Tripwire** Detection of Person or Vehicle crossing a virtual line
- **Counting** Counting of people, or object after crossing a virtual line or in a perimeter
- Left Object Detection -Detecting unauthorized object / baggage left in a zone

Perimeter Protection / Intrusion Detection

Critical Infrastructure boundariesAlert monitoring at the entrancesAlert monitoring at the High Security Areas



Area Counter Traffic & Parking

Scenarios

- •Effective **traffic control** in intersections or on the road
- •Detection of illegal traffic behaviour
- •Toll evasion detection at toll booths
- Detection of unauthorized parking
- •Traffic or parking management
- •Available parking spaces detection
- Monitoring restricted spaces
- •Crowded place
- Long waiting at the traffic light/ on the sidewalk

Features

- **Tripwire** Detection of Vehicle (or Person) crossing a virtual line
- Wrong Way Detection Detecting Vehicle moving in a wrong direction
- **Trespass** Detection of Vehicle (or Person) entering a virtual space
- **Speeding-** Detection of over speeding for a vehicle with Metrici Observer Radar
- Vehicle Counting / Queue management Counting Vehicles crossing / in a perimeter
- Waiting Time management for queues
- Illegal Parking Detecting vehicles parking in no parking zone
- Congestion Detection Detecting vehicle congestion in a virtual area
- Vehicle counting: Vehicles coming IN and going OUT an area
- **Parking Management**: Provides the free slots available for parking in parking place of buildings, malls etc.



Area Counter Building Surveillance Business Intelligence

Scenarios	Features
•Access Control / crowd identification	•Trespass - Detection of Persons or Vehicle entering a virtual space
•Abnormal Behaviour & Unidentified Objects	• Crowd Detection • Detecting people gathering in a virtual area
•Warning for queuing and waiting	 Tripwire - Detection of Person or Vehicle crossing a virtual line
•Monitoring important items against vandals	• Detection of persistence beyond specified time in an area
 Statistics for business optimization 	 Left Object Detection - Detecting unauthorized object / baggage left in public place
•Queue monitoring	 Object Theft Detection - Detection of object removal
•Heat maps	•Queue Management - people coming into queue, count of people coming out of queue
	 Waiting time - Waiting time in the queue Person hanging in restricted area
Better understand and administrate a busi	ness, opportunities and implement changes

Better understand and administrate a business, opportunities and implement changes Take decisions regarding merchandising, advertising, promotions Number of people entering, waiting, transiting - hot spots Customer Service increase Reduce costs Calculate effectiveness of promotions

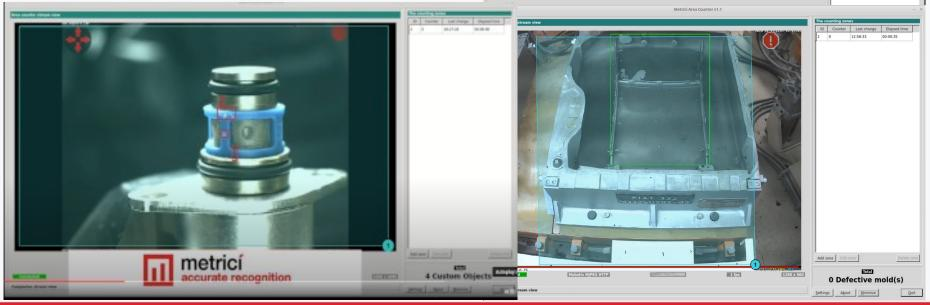


Area Counter Industrial Applications - Scenarios-

Special AI training for custom projects using Area Counter

Number of objects on the production line Defective objects in the area Mismatch objects in an area Productivity rate Calculate effectiveness Person in a restricted area Alert when events occur Number bigger than







Area Counter Industrial Applications -what you get-

Reduce Operational Costs – Less manpower, more Al

Automate routine processes - Delegate the repetitive tasks

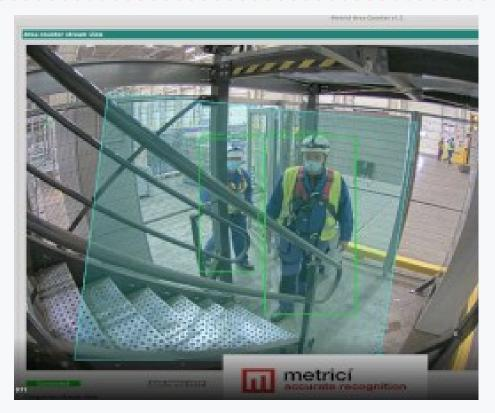
Reduce cost from repetitive works

Increase productivity

Ensure quality and productivity

Quality check - Inspect work and tasks using Metrici Artificial Intelligence

Reduce losses





Management Center- features

Alarm Popup, SMS, E-mail - for all detection events and changes in the areas

Hardware alarm - as lights or audio signals when certain events occur in the area

It can display alarms on a LED Panel

Search filter and Reports based on object type, location, camera, time

Analysis: Heat map and Motion map Reports download: in .xls or .pdf Reports schedule for e-mail Live view

Alim name Send Email Send SMS HTP Request Active Alim for 35-1 ✓ X X ✓ cd santier ✓ X X ✓ first Alarn S ✓ X X ✓ b Detector V Object forgotten X X X ✓ test X X X ✓ ✓	Inition 2 - C					
Alam for 35-1 ×<						
de be c santier c s	Alarm name	Send Email	Send SMS	HTTP Request	Active	A
cdi antirer v x x v x	Alarm for 35-1	~	×	×	~	Conditions
All Allama S V X	ide > cdj santier	~	×	×	~	Conditions
Interform Interform Continue Con	g for LPR > First Alarm S	~	×	×	×	Conditions
More than 6 vehicles v x		~	×	×	~	Conditions
Operation X X X X X Conduct People > 0 X X ✓ ✓ ✓ ✓ Ing events test X X X X ✓ If X X X X X ✓ ✓ If X X X X X ✓ ✓ If X X X X X ✓ If X X X X ✓ ✓ If X X X X ✓ ✓ If X X X X ✓ ✓	ing for LPR More than 6 vehicles	~	×	×	×	Conditions
People > 0 × × ✓ <	g Place Detector > Object forgotten	×	×	×	×	Conditions
ing events test X X X X X (2 Conditions text ts	People > 0	×	×	~	~	Conditions
ts Test X X X X Cf Conditions B Vard Intrusion X X X X Cf Conditions		×	×	×	×	Conditions
	rts > Test X	×	~	×	×	Conditions
gs		~	×	×	×	Conditions
	igs >					
	al Analyzer >					

